



# Kentucky K-12 ENERGY STAR Labeled Schools

Source: <u>www.energystar.gov</u> - August 30, 2018







# Kentucky K-12 ENERGY STAR Labeled Schools

Anchorage Ind Schools Anchorage Ind Schools	<b>Score</b> 84	<b>Built</b> 1915
Anderson County Schools Anderson County High School Emma B. Ward Elementary School Saffell Street Elementary School Turner Elementary School	<b>Score</b> 76 95 93 89	<b>Built</b> 1965 2008 1960 2000
<b>Barren County Schools</b> Austin Tracy Elementary School Barren County Middle School Eastern Elementary School Hiseville Elementary School Park City Elementary School Red Cross Elementary School Temple Hill Elementary School	97 79 93 85 81 82 75	1949 1993 2007 1994 2003 1999 2005
<b>Bell County Schools</b> Bell Central School Center Bell County High School	98 77	1987 1982
Bellevue Independent Schools Grandview Elementary School	85	1958
Boone County School District Burlington Elementary School Camp Ernst Middle School Charles H. Kelly Elementary School Collins Elementary School Conner Middle School Cooper High School Erpenbeck Elementary School Florence Elementary School Gray Middle School Longbranch Elementary School R.A. Jones Middle School Stephens Elementary School Thornwilde Elementary School	79 87 83 77 80 75 82 82 78 79 84 85 85	1938 2005 1984 1989 1962 2009 1998 1931 1994 2009 1979 1979 1991 2012
<b>Bourbon County Schools</b> Bourbon Co Central Elem School Bourbon Co High School Bourbon Co Middle School Cane Ridge Elementary School North Middletown Elem School	75 75 75 75 96	1988 1968 1948 1992 1948
<b>Bowling Green Ind Schools</b> Dishman McGinnis Elem School Parker Bennett Curry Elem School TC Cherry Elementary School	96 75 76	2014 2005 2008

ENERGY STAR Labeled Schools in Kentucky are celebrated! Since 2006, the Governor's Office has provided additional recognition of this achievement. Celebrations may be held during a school rally or school board meetings. Some have even been saluted in the Capitol Rotunda. Pictures in this pamphlet show some of these celebrations.



Harmony Elementary— Oldham County Schools 2006—One of the first six school in Kentucky achieving ENERGY STAR Labeled School



Paris Independent Schools—100% 2018



400th Kentucky ENERGY STAR School Sutton Elementary—Owensboro Independent Schools January 2018

Boyd County Schools Boyd County High School	<b>Score</b> 93	<b>Built</b> 2012	Burgin Independent Schools Burgin Independent School	<b>Score</b> 79	<b>Built</b> 1985
<b>Boyle County Schools</b> Boyle County High School	79	1962	<b>Butler County Schools</b> Butler County High School Butler County Middle School	92 91	1952 1980
Bracken County Schools Bracken County Middle School	76	1987	Morgantown Elementary School North Butler County Elem School	93 92	1980 1980 2004
<b>Breathitt County Schools</b> Breathitt County High School Sebastian Middle School	98 97	1980 2007	<b>Caldwell County Schools</b> Caldwell County Elementary School Caldwell County High School	79	1995 1972
Bullitt County Public Schools Brooks Elementary School	95	2010	Caldwell County Middle School Caldwell County Primary School	88 92	1992 1990
Bullitt Lick Middle School Cedar Grove Elementary School Crossroads Elementary School	92 90 97	1980 1963 2010	Calloway County Schools Calloway County Middle School	76	1969
Eastside Middle School Freedom Elementary School Hebron Middle School Lebanon Junction Elem School	80 89 92 90	2005 2002 1971 1962	<b>Campbell County Schools</b> Campbell Ridge Elementary School Crossroads Elementary School Grant's Lick Elementary School	77 82 99	2005 2007 2035
Maryville Elementary School Mt. Washington Elementary School Mt. Washington Middle School	91	1962 1972 1974 1948	Carroll County Schools Richard B. Cartmell Elem School	99 87	2035
Nichols Elementary School North Bullitt High School Overdale Elementary School	88 93 98	1959 1976 2009	Casey County Schools Walnut Hill Elementary School	75	2007
Pleasant Grove Elementary School Roby Elementary School Shepherdsville Elementary School Zoneton Middle School	89 98 93 96	1997 2009 2005 2005	<b>Christian Co. Public Schools</b> Belmont Elementary School Crofton Elementary School	80 78	1959 2001

<b>Christian Co. Public Schools</b> (cont) Indian Hills Elementary School Lacy Elementary School Millbrooke Elementary School North Drive Middle School Pembroke Elementary School South Christian Elementary School	<b>Score</b> 84 76 84 79 75 75	<b>Built</b> 1961 1950 1964 1988 1972 1995
<b>Clark County Schools</b> Conkwright Elementary School George Rogers Clark High School Justice Elementary School Strode Station Elementary	94 87 89 96	1976 2013 2012 1976
<b>Corbin Independent Schools</b> Corbin Educational Center Corbin Elementary School Corbin High School Corbin Intermediate School Corbin Middle School Corbin Primary School	75 90 81 93 95 85	1960 1960 1974 1964 1931 2008
<b>Crittenden County Schools</b> Crittenden County Elem School Crittenden County High School Crittenden County Middle School	93 78 78	1980 1975 1975
<b>Danville Ind Schools</b> Danville High School Hogsett Elementary School	75 81	1968 1958
Daviess Co. Public Schools Audubon Elementary School Burns Elementary School College View Middle School Country Heights Elementary School Daviess County Middle School Deer Park Elementary School East View Elementary School Highland Elementary School	82 93 82 87 78 85 85 87 88	1992 1974 1995 1988 1931 1997 1997 1966



Lincoln Elementary—Simpson County Schools 2017


<b>Daviess Co. Public Schools</b> (cont) Meadow Lands Elementary School Sorgho Elementary School Southern Oaks Elementary School Tamarack Elementary School West Louisville Elementary School Whiteside Elementary School	<b>Score</b> 78 90 94 93 99 88	<b>Built</b> 2005 1997 2008 1962 2011 1993
<b>Elliott County Schools</b> Elliott County High School Isonville Elementary School Lakeside Elementary School Sandy Hook Elementary School	86 84 78 86	1970 1980 1980 1970
<b>Estill County Schools</b> Estill County High School Estill County Middle School West Irvine Elementary School	78 81 86	1970 1998 2013
Fayette County Schools Arlington Elementary School Athens-Chilesburg Elem School Bryan Station Middle School Harrison Elementary School James Lane Allen Elem School Jessie M. Clark Middle School Leestown Middle School Meadowthorpe Elementary School Rosa Parks Elementary School Russell Cave Elementary School Wellington Elementary School William Wells Brown Elem School Yates Elementary School	76 77 88 75 90 90 87 75 90 80 76 77 88	1927 2006 1976 1972 1958 1963 1958 1960 1998 1926 2010 2008 1954
Fleming County Schools Ewing Elementary School Fleming County High School Hillsboro Elementary School	83 95 83	2012 1974 1936
Floyd County Schools Adams Middle School Allen Central High School Allen Elementary School Betsy Layne High School Prestonsburg Elementary School Stumbo Elementary School	80 75 76 90 81 91	1990 1972 1991 1980 2007 1962
<b>Frankfort Ind Schools</b> Frankfort High School Second Street Elementary School	87 94	1950 1930
<b>Franklin County Schools</b> Bondurant Middle School Bridgeport Elementary School Early Learning Village	80 75 77	1973 2005 1973

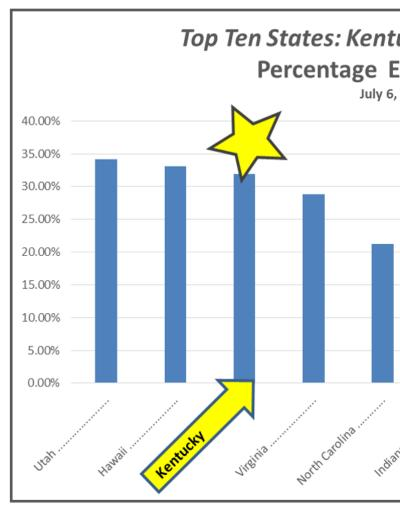


Owen County Schools—Most energy-efficient district in Kentucky 2014, 2016 and 2017

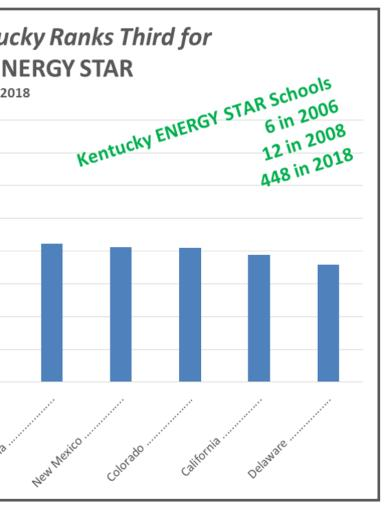
<b>Franklin County Schools</b> (cont.) Elkhorn Elementary School Hearn Elementary School Peaks Mill Elementary School The Academy Westridge Elementary School	<b>Score</b> 96 93 75 97 75	<b>Built</b> 1967 2008 2002 1998 2004
<b>Fulton County Schools</b> Fulton Co Elem/Middle School Fulton County High School	96 94	1987 2008
<b>Gallatin County Schools</b> Gallatin Lower Elementary School Gallatin Upper Elementary/Middle	88 83	2010 2007
Grant County Schools Sherman Elementary School	84	2007
<b>Graves County Schools</b> Graves County High School Wingo Elementary School	84 88	1986 1980
<b>Grayson County Schools</b> Caneyville Elementary School Clarkson Elementary School Grayson County High School Grayson County Middle School Lawler Elementary School Wilkey Elementary School	77 91 75 76 82 94	2001 2010 1974 1997 1989 1974
<b>Greenup County Schools</b> Argillite Elementary School Greenup High School	75 76	1971 1972

<b>Greenup County Schools</b> (cont.) Greysbranch Elementary School	<b>Score</b> 92	<b>Built</b> 1971
McKell Elementary School	92	1971
McKell Middle School	94	1971
Wurtland Elementary School	96	1971
Wurtland Middle School	86	1971
Hardin County Schools		
Creekside Elementary School	85	2005
Heartland Elementary School	82	2008
New Highland Elementary School	89	1981
North Middle School	84	2009
North Park Elementary School	89	1971
Rineyville Elementary School	86	2007
Woodland Elementary School	82	1997
Harlan County Schools		
Green Hills Elementary School	82	1970
Hazard Independent Schools		
Hazard High School	87	1976
Henry County Schools		
Campbellsburg Elementary School	97	1962
Eastern Elementary School	97	1955
Henry County High School	86	1950
Henry County Middle School	89	1970
New Castle Elementary School	78	1964
Hopkins County Schools		
Browning Springs Middle School	75	1938
Earlington Elementary School	78	1950





Jefferson Co Public Schools (cont	) Score	Built
Minors Elementary School	95	1968
Myers Middle School	76	1971
Newburg Middle School	87	1997
Norton Commons Elem School	100	2016
Norton Elementary School	81	1967
Ramsey Middle School	95	2008
Rangeland Elementary School	90	1962
Rutherford Elementary School	83	1951
Schaffner Elementary School	88	1955
Shacklette Elementary School	93	1966
Slaughter Elementary School	91	1967
Smyrna Elementary School	93	1961
Stopher Elementary School	79	2007
TT Knight Middle School	95	1973
Watterson Elementary School	83	1969
Zachary Taylor Elementary School	81	1958
Jessamine County Schools		
Brookside Elementary School	83	2005
East Jessamine Middle School	90	2009
JELV School	95	1971
Nicholasville Elementary School	97	1943
Red Oak Elementary School	91	2013
Rosenwald-Dunbar Elem School	82	1991
Warner Elementary School	91	1986
Wilmore Elementary School	88	2000



Kenton County Schools James A. Caywood Elem School Dixie Heights High School Kenton Elementary School Piner Elementary School R.C. Hinsdale Elementary School River Ridge Elementary School Ryland Heights Elementary School Simon Kenton High School Summit View Elementary School Summit View Middle School Taylor Mill Elementary School Turkey Foot Middle School	<b>Score</b> 96 77 86 92 82 75 84 90 75 75 82 100 97	Built 2005 1937 1950 1962 1972 1991 1960 1972 1998 1998 1953 2010 2005
White's Tower Elementary School	93	1964
Woodland Middle School	75	1988
Knox County Public Schools Dewitt Elementary School Flat Lick Elementary School G.R. Hampton Elementary School Jesse D Lay Elementary School Lynn Camp Elementary School	75 90 79 81 76	1966 1974 1969 1971 1987
<b>LaRue County Schools</b>	<b>Score</b>	<b>Built</b>
Abraham Lincoln Elementary	89	2004
Hodgenville Elementary	88	2001



LaRue County Schools (cont) LaRue County High School LaRue County Middle School	<b>Score</b> 96 86	<b>Built</b> 1995 1957
Laurel County Public Schools Bush Elementary School Campground Elementary Laurel County Day Treatment Wyan-Pine Grove Elem School	78 76 87 76	1997 1962 1929 2007
Lawrence County Schools Blaine Elementary School	83	1960
Lee County Schools Lee County Elementary School Lee County Middle/High School	89 90	1991 1990
Letcher County Schools Fleming-Neon Middle School	85	1960
<b>Lincoln County School District</b> Crab Orchard Elementary School Hustonville Elementary School Lloyd McGuffey 6th Grade Center Waynesburg Elementary School	77 87 81 92	1967 1963 2006 1955
Logan County Schools Auburn Elementary/Middle School Chandler's Elementary School Lewisburg Elementary School Logan County High School	98 96 98 84	1988 1994 1980 1980
<b>Ludlow Independent Schools</b> Mary A Goetz Elementary Ludlow High School	96 96	1931 1931
Madison County Schools B. Michael Caudill Middle School Farristown Middle School Kingston Elementary School	75 76 84	2008 2011 2005
Magoffin County Schools North Magoffin Elementary School	75	2008

	_	
Marion County Schools	Score	Built
Calvary Elementary School	76 70	1960
Glasscock Elementary School	78	1958
Lebanon Elementary School	81 100	1965
Lebanon Middle School		1995
Marion County High School	83	1970
St. Charles Middle School	76 76	1952
West Marion Elementary School	76	1988
Marshall County Schools Jonathan Elementary School	78	1969
Mason County Schools		
Straub Elementary School	78	1983
Mayfield Ind. Schools		
Mayfield Elementary School	80	2005
Hayneid Elementary School	00	2005
McCracken County Schools		
McCracken Co High School Campus	s 99	2013
McCreary County Schools		
McCreary Central High School	83	1978
McCreary County Middle School	100	2000
Pine Knot Intermediate School	98	2000
Pine Knot Primary School	97	2000
Whitley City Elementary	92	2000
McLean County Schools	04	1057
Calhoun Elementary School	81	1957
Livermore Elementary School	81	1958
McLean County High School	79	1972
Sacremento Elementary School	96	1938
Meade County Schools		
Brandenburg Primary School	93	2007
Ekron Elementary School	78	2009
Flaherty Primary School	100	2010
Payneville Elementary School	86	1956
Meade County High School	87	1980



Lee County Schools—100% ENERGY STAR 2017

Mercer County SchoolsSEvan Harlow Early Learning CenterMercer County Sr. High School	<b>core</b> 81 79	<b>Built</b> 1969 2008
Middlesboro Ind Schools Middlesboro Middle & High Campus West End Elementary School	95 99	1968 1963
Morgan County Schools East Valley Elementary Ezel Elementary School Morgan Central Elementary School Morgan County Middle School Wrigley Elementary School	100 92 97 98 88	1994 1978 2005 1987 2013
Muhlenberg County Schools Bremen Elementary School Central City Elementary School Greenville Elementary School Muhlenberg High-East Campus South Elementary Muhlenberg	77 89 80 76 76	2011 1980 1980 1980 1980
<b>Murray Independent Schools</b> Murray Elementary School Murray High School	97 81	1961 1972
Nelson County Schools Bloomfield Elementary School Bloomfield Middle School Boston School Cox Creek Elementary School Foster Heights Elementary School Old Kentucky Home Middle School Nelson County High School New Haven School Thomas Nelson High School	95 100 87 100 98 91 87 92 99	2000 1990 2008 1992 2009 2000 1969 2000 2011
<b>Ohio County Schools</b> Beaver Dam Elementary School	84	2009
Oldham County Schools Camden Station Elementary School Centerfield Elementary School Crestwood Elementary School East Oldham Middle School Goshen Elementary School Harmony Elementary School Kenwood Station Elementary School Locust Grove Elementary School North Oldham High School North Oldham Middle School Oldham County High School South Oldham High School	92 95 100 92 87 96 75 99 85 85 85 91 92	1989 1978 2009 2005 2002 2005 2004 2009 1996 1979 1966 1989
<b>Owen County Schools</b> Maurice Bowling Middle School Owen County Primary School Owen County Upper Elem School	91 78 98	2010 1991 2012



Butler County Schools—Most energy-efficient district in Kentucky 2010,2011,2012,2013 and 2015

Owensboro Ind Schools Sutton Elementary School	<b>Score</b> 93	<b>Built</b> 1949
Paducah Independent McNabb Elementary School	77	1926
Paris Independent Schools Paris Elementary School Paris Middle/High School	75 95	1939 1927
<b>Pendleton County Schools</b> Northern Elementary School Pendleton County High School Phillip A. Sharp Middle School Southern Elementary School	91 91 88 80	1972 1985 1997 1972
<b>Powell County Schools</b> Bowen Elementary School Clay City Elementary School Powell County Middle School Stanton Elementary School	89 87 85 85	1987 1974 1987 1954
Robertson County School Robertson County School	81	2012
<b>Rockcastle County Schools</b> Brodhead Elementary School Roundstone Elementary School	78 89	2001 2007
<b>Rowan County Schools</b> McBrayer Elementary School Rowan County Senior High Schoo Tilden Hogge Elementary School	75 I 81 86	2004 1983 1964

## Why ENERGY STAR Schools?

According to the United State Environmental Protection Agency and Department of Energy at <u>www.energystar.gov</u>

- Schools spend more on energy than any other expense except personnel.
- A high-performance school doesn't have to cost more to construct than a conventionally built school.
- High-performance schools can lower a school district's operating costs by up to 30%.
- Energy is one of the few expenses a school can reduce without sacrificing educational quality.
- Schools are a great place to teach the nation's children about energy and resource conservation.

<b>Russell Ind. Schools</b>	<b>Score</b>	<b>Built</b>
McDowell Intermediate School	79	1960
Russell High School	83	1960
Russell Primary School	75	1980
<b>Scott County Schools</b> Anne Mason Elementary School Eastern Elementary School Elkhorn Crossing School Garth Elementary School	84 95 95 98	2003 1955 2010 1927

Scott County Schools (cont) Georgetown Middle School Lemons Mill Elementary School Northern Elementary School	<b>Score</b> 92 96 91	<b>Built</b> 1958 2013 1989	Trimble County SchoolsSBedford Elementary SchoolMilton Elementary SchoolTrimble County High School	<b>core</b> 91 100 93	<b>Built</b> 2003 2008 1962
Royal Spring Middle School Scott County High/School Scott County Middle School Scott County Ninth Grade School Southern Elementary School	94 91 91 91 95	2006 1955 1955 1955 1968	<b>Union County Schools</b> Morganfield Elementary School Sturgis Elementary School <b>Walton Verona Ind Schools</b>	93 97	1958 1958
Stamping Ground Elem School Western Elementary School	96 80	2000 1991	Walton Verona Elementary School Walton Verona High/Middle School	75 84	1971 1971
Shelby County Schools Clear Creek Elementary School Heritage Elementary School Martha Layne Collins High School Painted Stone Elementary School Shelby County East Middle School Simpsonville Elementary School Southside Elementary School West Middle School Wright Elementary School	75 76 79 78 98 81 98 83 75	2005 1990 2010 2002 1968 1988 2013 2000 1980	Warren Co Public Schools Alvaton Elementary Briarwood Elementary School Bristow Elementary School Cumberland Trace Elem School Drakes Creek Middle School Greenwood High School Henry F. Moss Middle School Jackson High School Jackson Middle School	94 97 100 99 90 95 94 88 88	2006 2000 2010 1969 1987 1990 1987 2000 2000
<b>Simpson County Schools</b> Lincoln Elementary School Franklin Elementary School	86 78	1940 2007	Lost River Elementary School Jody Richards Elementary School Natcher Elementary School North Warren Elementary School	85 99 93 94	1996 2011 1990 1941
Southgate Independent School Southgate Public School	<b>ols</b> 84	1903	Oakland Elementary School Plano Elementary School Rich Pond Elementary School	95 99 91	1978 2007 1952
Todd County Schools Todd County Middle School	86	1978	Richardsville Elementary School Rockfield Elementary School	100 93	2010 1974



#### 100% ENERGY STAR Districts through FY2018

Anchorage Independent, Bourbon County, Burgin Independent, Butler County, Caldwell County, Corbin Independent, Crittenden County, Elliott County, Frankfort Independent, Fulton County, Grayson County, Greenup County, Henry County, LaRue, Lee County, Ludlow Independent, Marion County, Middlesboro Independent, Nelson County, Paris Independent, Pendleton County, Robertson County, Scott County, Southgate Independent, Trimble County, Walton – Verona Independent, Warren County, Williamstown Independent and Woodford County.



Warren County Schools—100% ENERGY STAR 2017

Warren Co Public Schools (cont) South Warren High School South Warren Middle School Warren Central High School Warren East High School Warren East Middle School Warren Elementary School	<b>Score</b> 97 97 89 80 100 85	<b>Built</b> 2010 2010 1949 1969 1987 1974
Washington County Schools Washington County High School	94	2015
Webster County Schools Clay Elementary School Dixon Elementary School Providence Elementary School Sebree Elementary School	85 95 88 88	1972 1971 1955 1986
Whitley County Schools Pleasant View Elementary School	99	2014
Williamstown Independent Schools		1990

Woodford County Schools	Score	Built
Huntertown Elementary School	92	1980
Northside Elementary School	75	1992
Safe Harbor	91	2000
Simmons Elementary School	83	1992
Southside Elementary School	94	1992
Woodford County High School	78	1964
Woodford County Middle School	75	2004











Kentucky School Boards Association School Energy Managers Project 2014, 2015, 2016, 2017, 2018



Kenton County Public Schools 2013, 2014, 2015, 2016, 2017, 2018

Each year ENERGY STAR awards Partner of the Year honors to organizations that make significant contributions to protecting the environment through superior energy efficiency. To date, three Kentucky school districts, along with Kentucky School Boards Association-School Energy Managers Project, have received this award. The 2018 awards are recognized below.



Scott County Schools 2013, 2015, 2016, 2018



### An ENERGY STAR<sup>®</sup> Battle of the Buildings<sup>™</sup> Competition

Schulen -SEl

Making use of ENERGY STAR's National Building Competition framework, KSBA -SEMP hosted Kentucky's Battle of the School Building where schools competed to reduce the most energy when comparing 2016 to 2017.

